

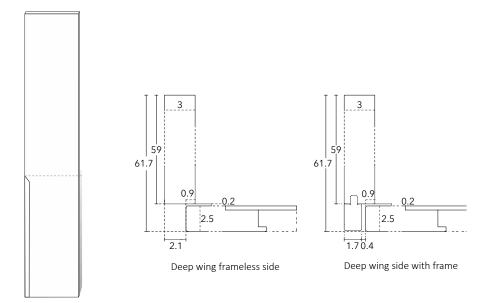
MANHATTAN Wardrobe design R&S PIANCA

Manhattan, the linear, modern and elegant wardrobe door, stems from a simple concept inspired by minimalism and by love of functionality expressed in an effective and straightforward way.

It is available hinged or sliding and in widths that go from the traditional 70 cm to a maximum of 148 cm, in the XL sliding and flush-closing sliding versions. The door's structure is in wood but it can be customised in a wide range of finishes and materials that can be chosen from matt or brushed gloss lacquer in 20 colour options, matt or gloss lacquered glass, silver or smoked glass.

Manhattan's distinguishing feature is its opening method: a modern, sophisticated, metal handle draws a vertical shape on the door that is reminiscent of the tapered contours of a wing. These shaped contours alternate on the doors two at a time at a harmonious and discreet pace, guaranteeing impeccable functionality and a fascinating design. The handle is applied right inside the pantograph routed door or, for the XL version, is obtained from its exterior frame. To further customise the wardrobe, the colour of the handle can be chosen from 20 options made available by the Pianca collection to achieve effects that are toned or contrasting with the door.

WING DOOR



DOOR DIMENSION

W 50 | H 238.5- 257.7 cm

W 60 | H 238.5- 257.7 cm

W 70 | H 238.5- 257.7 cm

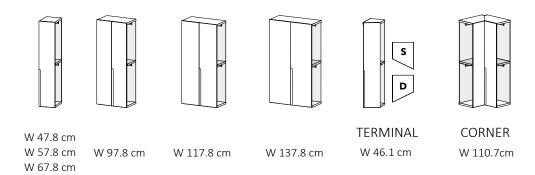
CHARACTERISTICS

Doors made of engineered wood or industrial honeycomb panels, lacquered or with glass and mirror finish. The internal part of the door has the same lacquered finish as the external door.

Door finishes matt lacquered, high gloss lacquered; matt or high gloss lacquered glass; silver and smokey mirror.

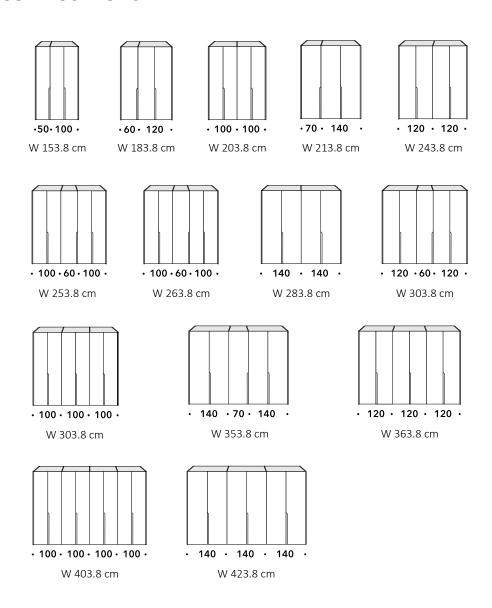
Handle: vertical, fixed to the door in matt or high gloss lacquered finish; matt or high gloss lacquered glass; silver or smokey mirror.

WING DOOR MODULES D 60 cm

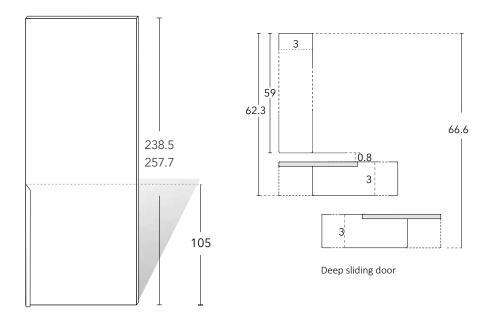


Height 238.5 | 257.7 cm available in custom size with additional charge

COMPOSITIONS



SLIDING DOOR



DOOR DIMENSIONS

W 70 | H 238.5- 257.7 cm W 100 | H 238.5- 257.7 cm W 120 | H 238.5- 257.7 cm

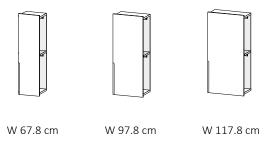
CHARACTERISTICS

Doors made of industrial honeycomb panels, lacquered or with glass and mirror finish. The internal part of the door has the same lacquered finish as the external

Door finishes matt lacquered, high gloss lacquered; matt or high gloss lacquered glass; silver and smokey mirror.

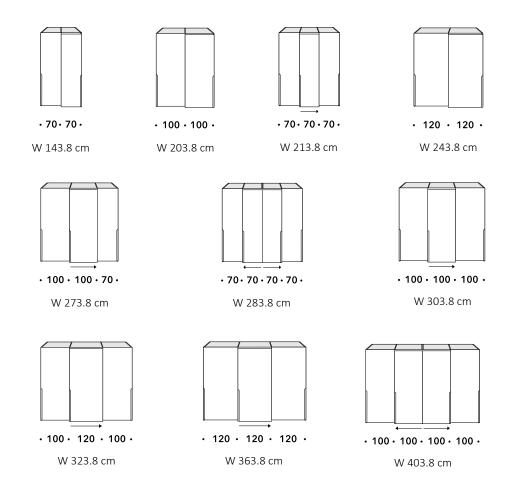
Handle: vertical, fixed to the door in matt or high gloss lacquered finish; matt or high gloss lacquered glass; silver or smokey mirror; or hidden in the door.

SLIDING DOOR MODULES D 60 cm

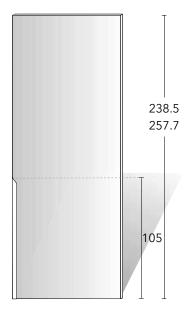


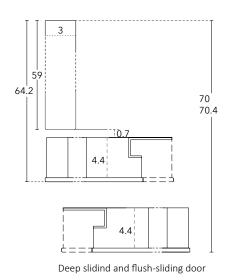
Height 238.5 \mid 257.7 cm available in custom size with additional charge

COMPOSITIONS



XL SLIDING AND FLUSH-SLIDING DOORS





DOOR DIMENSIONS

W 140 | H 238.5- 257.7 cm W 150 | H 238.5- 257.7 cm

CHARACTERISTICS

Doors made with a perimetrical wood frame and engineered wood matt lacquered same as the glass finish positioned directly on the frame. The internal part of the door is made of eco veneer finish.

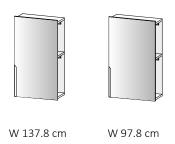
Frame finish in matt lacquered same as the glass finish.

Glass finish matt or high gloss lacquered.

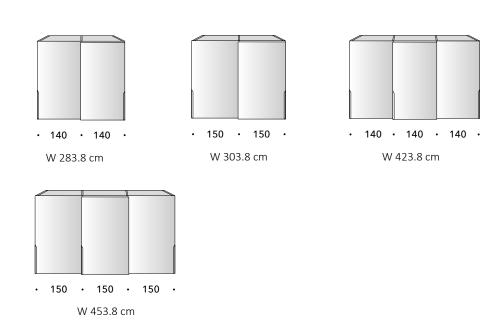
Vertical groove from the frame handle for the sliding door, in matt lacquered metal. Standard finish is brill, upon request can be burnished.

Handle for flush-sliding door is a vertical groove from the frame, in matt lacquered metal.

XL SLIDING DOOR MODULES



SLIDING DOOR COMPOSITIONS

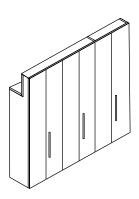


FLUSH-SLIDING DOOR COMPOSITIONS



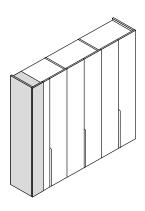
MADE TO MEASURE SOLUTIONS

With Pianca you choose to enrich your wardrobe's uses and functionality: a vast array of uniquely modular additions such as: terminal elements, bridges, dressing closet, fillers. Just add the option to request tailor-made solutions for your structure to adapt and fit right into any space inside your home.*



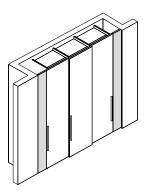
DEPTH REDUCTION

Possible reductions on wing, sliding, bridge solutions but not on flush sliding modules.



WIDTH REDUCTION

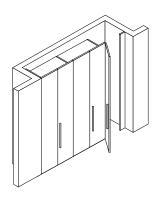
It is possible to reduce in width wing modules, sliding modules, bridge solutions and closets.



FILLERS

Available for wing and sliding modules, both for superior and lateral fillers.

The fillers are available for fixing it flush with the door or with the side.



FILLER DOORS

Lateral filler with wing opening made-tomeasure in width from 15 to 70 cm equipped with wall mounted stopper and 180° hinges. It is not possible to use the Y handle or the push pull opening.

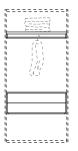
^{*} No customization is possible for Cornice and Link doors with aluminium frame, Print, Crea, Riflesso, Vela, Vitrum and Window doors; flush-sliding; wing door terminal modules; dressing closet. Drawers as well as glass, metal and pull-out accessories cannot be custom sized.

INTERIORS

Tidy wardrobe interiors are guaranteed by an extensive array of internal fittings, functional solutions with painstaking care for details. the shelves and cubbies stand out for their thickness, while the drawer units can be made with wooden or glass fronts.

The choice of fittings is available in the range of lacquered and wood finishes and three finishes for the wardrobe structure: Bianco talco, Perlage terra, Perlage conchiglia and Borgogna.

Interior configurations



AM PROPOSE:

- 1 hanging rod
- 1 wooden shelf

DIMENSIONS

1 handing drawer unit

W 97.8 | 117.8 | 137.8 | 147.8

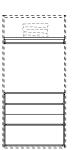


AN PROPOSE:

DIMENSIONS

- 2 wooden shelves
- 1 hanging drawer unit
- 1 floor-sitting drawer unit

W 97.8 | 117.8 | 137.8 | 147.8



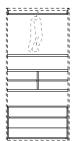
AP PROPOSE:

- 1 hanging rod
- 1 wooden shelf

DIMENSIONS

1 floor-sitting drawer unit

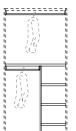
W 97.8 | 117.8 | 137.8 | 147.8



AQ PROPOSE:

- 1 hanging rod
- 1 wooden shelf
- 1 floor-sitting drawer unit
- 1 wooden cubby

DIMENSIONS W 97.8 | 117.8



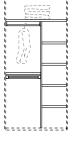
AE PROPOSE:

2 hanging rods

DIMENSIONS

W 97.8 | 117.8 | 137.8 | 147.8 cm

- 4 wooden shelves
- 1 internal partition



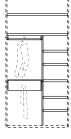
AL PROPOSE:

1 hanging rod

DIMENSIONS

- 6 wooden shelves
- 1 internal partition 1 pull-out trouser rack

W 117.8 | 137.8 | 147.8 cm



AC PROPOSE:

- 1 hanging rod
- 7 wooden shelves
- 1 hanging drawer unit

W 117.8 | 137.8 | 147.8 cm

1 pull-out trouser

DIMENSIONS

1 internal partition

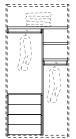


AD PROPOSE:

- 2 hanging rods
- 1 wooden shelf
- 2 pull-out wooden shelves
- 1 floor sitting drawer unit
- 1 internal partition

DIMENSIONS

W 117.8 | 137.8 | 147.8 cm



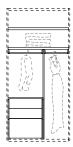
AK PROPOSE:

- 2 hanging rods
- 3 wooden shelves

1 internal partition

1 floor sitting drawer unit






AA PROPOSE:

- 2 hanging rods
- 2 wooden shelves
- 1 floor sitting drawer unit
- 1 internal partition



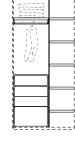


AF PROPOSE:

- 2 hanging rods



W 117.8 | 137.8 | 147.8 cm



AH PROPOSE:

- 1 hanging rod
- 6 wooden shelves
- 1 floor sitting drawer unit
- 1 internal partition

DIMENSIONS

W 117.8 | 137.8 | 147.8 cm

INTERNAL ACCESSORIES



PULL-OUT SHELF In alluminium with wooden or glass shelf and front



PULL-OUT aluminium tray with front



PULL-OUT HAMPER
With aluminium support and front



PULL-OUT BELT/ TIE RACK
To be applied on the closet sides



BASIC PULL-OUT TROUSER RACK



PULL-OUT ALLUMINIUM Trouser rack with front



PULL-OUT DOUBLE SHOE RACk



PULL-OUT SHOE RACK



FIXED SHOE RACK



PULL-DOWN ROD Manual or electrical




PULL-OUT ADJUSTABLE MIRROR For unit with sliding doors or open closets




SENSOR-ACTIVATED
Recessed led lights for tops and shelves

ACCESSORIES



- 1. Scarves shawls and handbags ring hanger
- 2. Ties and belts ring hanger
- 3. Jacket + trouser hanger
- 4. Trouser hanger
- 5. Jacket + skirt hanger
- 6. Skirt hanger
- 7. Hooked rod



- 1. Boxed covered with light grey fabric
- $\ensuremath{\mathsf{2}}.$ Tray with light grey fabric lining and cubbies for ties and belts in microfiber
- 3.Tray with light grey fabric lining and jewelry organizer in microfiber
- 4. Tray with light grey fabric lining
- 5. Scents and diffusers set