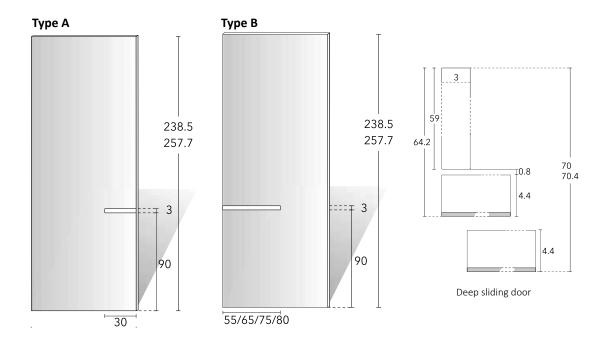


## RIFLESSO Wardrobe design R&S PIANCA

A large glossy or matt glass surface offers a much more defined and wider view while allowing the light to reflect itself, illuminating the environment that surrounds it. For this reason the door of the RIFLESSO wardrobe is the only one in its category to be realized with a glass of more than 150 centimetres, from which an elegant horizontal handle is obtained.

Tidy wardrobe interiors are guaranteed by an extensive array of internal fittings, functional solutions with painstaking care for details. The shelves and cubbies stand out for their thickness, while the drawer units can be made with wooden or glass fronts. The choice of fittings is available in the range of lacquered and wood finishes and three finishes for the wardrobe structure: bianco talco, borgogna and the new perlage finishes.

## SLIDING AND FLUSH-SLIDING DOOR



#### **DOOR DIMENSION**

W 70 | H 238.5- 257.7 cm W 100 | H 238.5- 257.7 cm W 120 | H 238.5- 257.7 cm W 140 | H 238.5- 257.7 cm W 150 | H 238.5- 257.7 cm

#### **CHARACTERISTICS**

**Door** made of a structural frame in solid wood and enginereed wood, on wich a glass panel is glued.

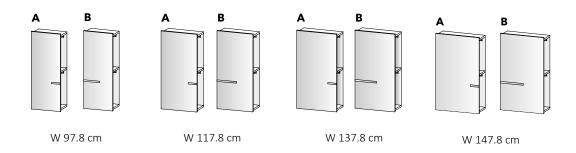
Type A and type B doors cannot be reserved. As a consequence in the sliding compositions, the position of the horizontal handle is purely decorative and it does not determine opening direction of the door. In the flush sliding compositions the left door is always a type A and the right one is always a type B.

Finishes in matt or high gloss glasses; Frame in matt laquered in the same color as the glass; **door interior** in eco veneer.

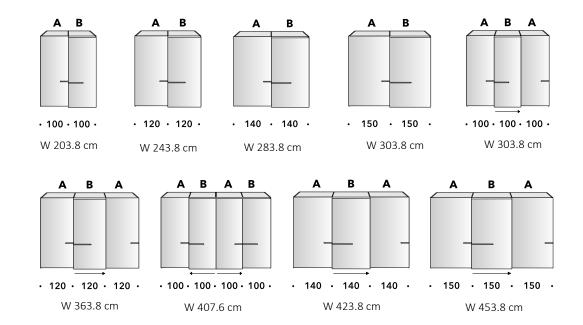
**Handle for sliding door** horizontal groove; hidden, inserted in the side of the internal door, standard finish: brill or burnished upon the request.

Handle for flush-sliding door horizontal groove.

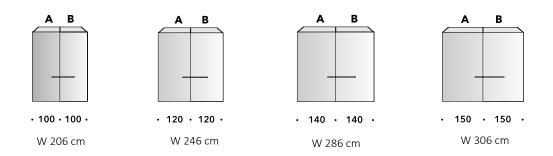
# SLIDING DOOR MODULES D 60 cm



# **SLIDING DOOR COMPOSITIONS**

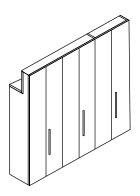


# FLUSH-SLIDING DOOR WARDROBE COMPOSITIONS



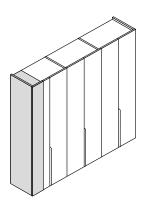
#### MADE TO MEASURE SOLUTIONS

With Pianca you choose to enrich your wardrobe's uses and functionality: a vast array of uniquely modular additions such as: terminal elements, bridges, dressing closet, fillers. Just add the option to request tailor-made solutions for your structure to adapt and fit right into any space inside your home.\*



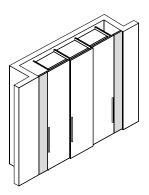
#### **DEPTH REDUCTION**

Possible reductions on wing, sliding, bridge solutions but not on flush sliding modules.



#### WIDTH REDUCTION

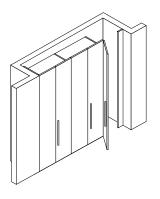
It is possible to reduce in width wing modules, sliding modules, bridge solutions and closets.



## **FILLERS**

Available for wing and sliding modules, both for superior and lateral fillers.

The fillers are available for fixing it flush with the door or with the side.



### **FILLER DOORS**

Lateral filler with wing opening made-tomeasure in width from 15 to 70 cm equipped with wall mounted stopper and 180° hinges. It is not possible to use the Y handle or the push pull opening.

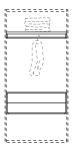
<sup>\*</sup> No customization is possible for Cornice and Link doors with aluminium frame, Print, Crea, Riflesso, Vela, Vitrum and Window doors; flush-sliding; wing door terminal modules; dressing closet. Drawers as well as glass, metal and pull-out accessories cannot be custom sized.

#### INTERIORS

Tidy wardrobe interiors are guaranteed by an extensive array of internal fittings, functional solutions with painstaking care for details. the shelves and cubbies stand out for their thickness, while the drawer units can be made with wooden or glass fronts.

The choice of fittings is available in the range of lacquered and wood finishes and three finishes for the wardrobe structure: Bianco talco, Perlage terra, Perlage conchiglia and Borgogna.

### Interior configurations



AM PROPOSE:

- 1 hanging rod
- 1 wooden shelf


**DIMENSIONS** 

1 handing drawer unit



AN PROPOSE:

- 2 wooden shelves
- 1 hanging drawer unit
- 1 floor-sitting drawer unit



AP PROPOSE:

- 1 hanging rod
- 1 wooden shelf

\*\*\*\*\*\*\*\*\*\*\*

- 1 wooden shelf 1 floor-sitting drawer unit
- 1 wooden cubby

AQ PROPOSE:

1 hanging rod

W 97.8 | 117.8 | 137.8 | 147.8

**DIMENSIONS** W 97.8 | 117.8 | 137.8 | 147.8

**DIMENSIONS** 

W 97.8 | 117.8 | 137.8 | 147.8

1 floor-sitting drawer unit



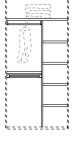


AE PROPOSE:

- 2 hanging rods
- 4 wooden shelves
- 1 internal partition

DIMENSIONS

W 97.8 | 117.8 | 137.8 | 147.8 cm



AL PROPOSE:

1 hanging rod

**DIMENSIONS** 

- 6 wooden shelves
- 1 internal partition 1 pull-out trouser rack

W 117.8 | 137.8 | 147.8 cm



AC PROPOSE:


- 7 wooden shelves
- 1 hanging drawer unit

W 117.8 | 137.8 | 147.8 cm

1 pull-out trouser

**DIMENSIONS** 

1 internal partition

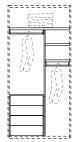


AD PROPOSE:

- 2 hanging rods
- 1 wooden shelf
- 2 pull-out wooden shelves
- 1 floor sitting drawer unit
- 1 internal partition

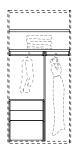
**DIMENSIONS** 

W 117.8 | 137.8 | 147.8 cm



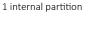
AK PROPOSE:


- 2 hanging rods
- 3 wooden shelves
- 1 floor sitting drawer unit
- 1 internal partition



AA PROPOSE:

- 2 hanging rods
- 2 wooden shelves
- 1 floor sitting drawer unit





AF PROPOSE:

- 2 hanging rods
- 1 wooden shelves
- 1 floor sitting drawer unit
- 1 wooden cubby
- 1 internal partition





AH PROPOSE:

- 1 hanging rod
- 6 wooden shelves
- 1 floor sitting drawer unit
- 1 internal partition

DIMENSIONS

W 117.8 | 137.8 | 147.8 cm



W 97.8 | 117.8 | 137.8 | 147.8

**DIMENSIONS** W 97.8 | 117.8 | 137.8 | 147.8

## **INTERNAL ACCESSORIES**



PULL-OUT SHELF In alluminium with wooden or glass shelf and front



PULL-OUT aluminium tray with front



PULL-OUT HAMPER With aluminium support and front



PULL-OUT BELT/ TIE RACK
To be applied on the closet sides



BASIC PULL-OUT TROUSER RACK



PULL-OUT ALLUMINIUM Trouser rack with front



PULL-OUT DOUBLE SHOE RACk



PULL-OUT SHOE RACK



FIXED SHOE RACK



PULL-DOWN ROD Manual or electrical




PULL-OUT ADJUSTABLE MIRROR For unit with sliding doors or open closets




SENSOR-ACTIVATED
Recessed led lights for tops and shelves

## **ACCESSORIES**



- 1. Scarves shawls and handbags ring hanger
- 2. Ties and belts ring hanger
- 3. Jacket + trouser hanger
- 4. Trouser hanger
- 5. Jacket + skirt hanger
- 6. Skirt hanger
- 7. Hooked rod



- 1. Boxed covered with light grey fabric
- 2. Tray with light grey fabric lining and cubbies for ties and belts in microfiber
- 3.Tray with light grey fabric lining and jewelry organizer in microfiber
- 4. Tray with light grey fabric lining
- 5. Scents and diffusers set