

CHEMISE SOFA BED

design Piero Lissoni

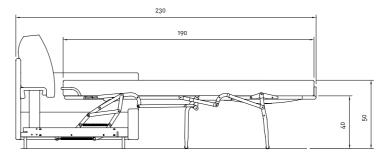
Sofa bed with structure in poplar plywood.

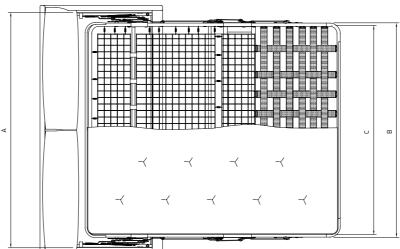
Covering in 100% polyether thermally bonded onto a polyamide velveteen backing. Seat cushion with preformed, differentiated density polyurethane foam structure, coated with acrylic fibre layers. Back cushions in prewashed and sterilized goose down, stitched into separate compartments with insert in polyurethane foam. Black PVC feet.

Fabric or leather upholstery, both fully removable by zippers and Velcro fastenings. Fabric upholstery only, with flounce 4cm from the floor. The leather and the velvet versions are always without flounce. Electro-welded orthopedic base, high tensile steel frame with epoxy powder coating finish. Steel spring mattress with 100% cotton cover.

Cover in fabric, to protect the base. The mattress is always included. Seat depth: 68cm.

Sofa Bed Section

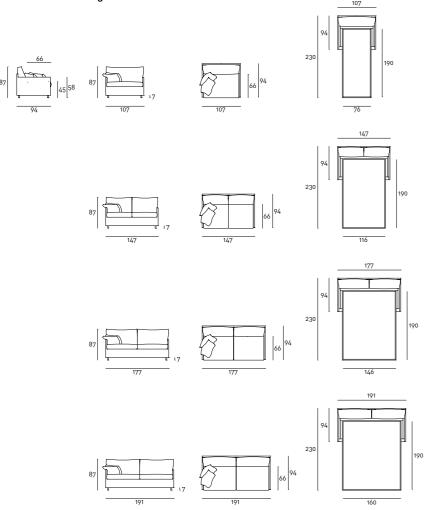




- A Steel structure dimensions 96/136/166/180cm B Slatted base frame dimensions 195×80/120/150/164cm
- C Mattress dimensions 190×13×76/116/146/160cm

On request, available mattress in expanded polyurethane foam.

Technical Drawings



Loose Cushion



