

NEOWALL SOFA BED

design Piero Lissoni

Sofa bed with frame in double-panelled poplar and pine. Padding in differentiated density polyurethane foam. Covering in needle punched, resinated, nonwoven polyester fibre, bonded onto a polyamide velveteen backing. Seat cushion padded with differentiated density $polyure than e foam\, structure, covered\, with\, a crylic\, fibre\, layers.$

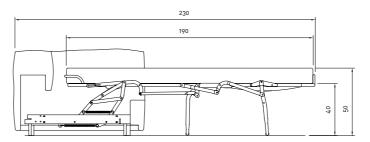
Black lacquered steel feet.

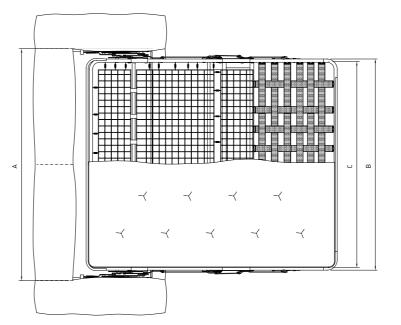
Fabric or leather upholstery. The fabric version only is fully removable by Velcro fastenings. Electro-welded orthopedic base, high tensile steel frame with stoved epoxy powder coating finish. Steel spring mattress with 100% cotton cover.

The mattress is always included.

Seat depth: 74cm.

Sofa Bed Section





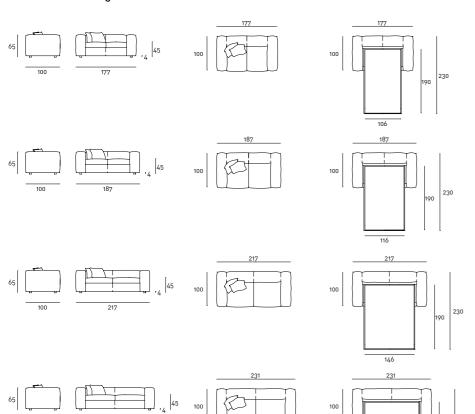
- A Steel structure dimensions cm.126/136/166/180 B Slatted base frame dimensions cm.195×110/120/150/164 C Mattress dimensions cm.190×13×106/116/146/160

Notes

On request, the armrests of the sofa bed can be narrowed up to 7cm thickness.

On request, available mattress in expanded polyurethane foam.

Technical Drawings



Loose Cushion



