

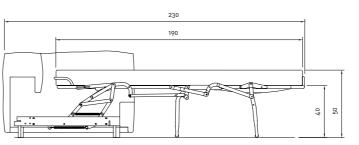
WALL SOFA BED

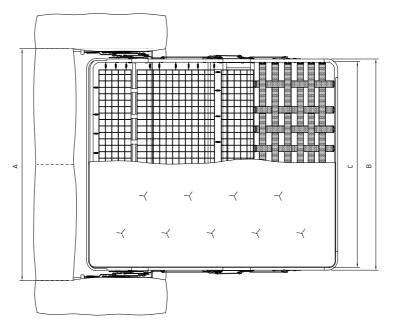
design Piero Lissoni

Sofa bed with frame in double-panelled poplar and pine. Padding in differentiated density polyurethane foam. Covering in needle punched, resinated, nonwoven polyester fibre, bonded onto a polyamide velveteen backing. Seat cushion padded with differentiated density polyurethane foam structure, covered with acrylic fibre layers.

Black lacquered steel feet. Fabric or leather upholstery. The fabric version only is fully removable by Velcro fastenings. Electro-welded orthopedic base, high tensile steel frame with stoved epoxy powder coating finish. Steel spring mattress with 100% cotton cover. The mattress is always included. Seat depth: 74cm.

Sofa Bed Section





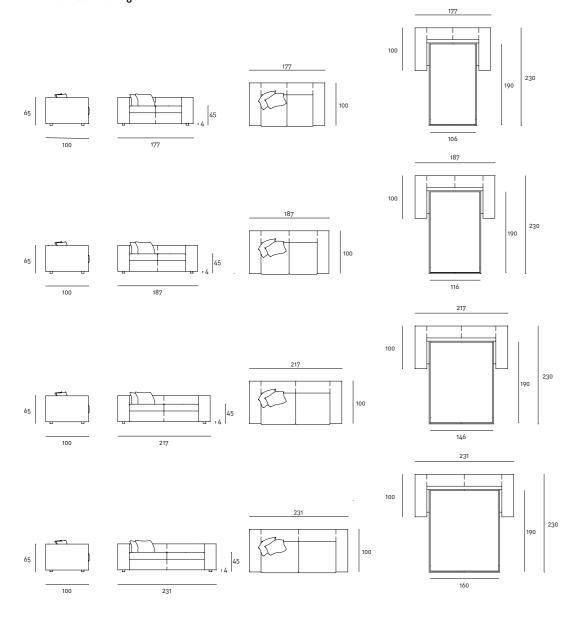
- A Steel structure dimensions cm. 126/136/166/180 B Slatted base frame dimensions cm. 195×110/120/150/164 C Mattress dimensions cm. 190×13×106/116/146/160

Notes

On request, the armrests can be narrowed up to 7cm thickness.

On request, available mattress in expanded polyurethane foam.

Technical Drawings



Loose Cushion



