# **Product Specification Sheet**

TABLE LAMP | VERDI BLACK



## PRODUCT INFORMATION

Base Code: TL-VERD-CHRO-BLCK Material: Glass Finish shown: Black Metalwork: Polished Chrome Lampshade: 12" Drum / SH-12-TLDR-VER Flex: UK & EU 1.5 metres of Black twisted flex / US Black braided flex

## **TECHNICAL INFORMATION**

Weight: 3.6kg / 8lbs Plug: Black 13amp UK plug / Black Schuko EU plug / Black US polarised plug Switching: Black inline switch Lamping: 1x E27 lampholder / 1x E26 US lampholder 60W max. LED lamps recommended. Lamps not included

BASE HEIGHT: 440 mm / 17<sup>1/2</sup>" TOTAL HEIGHT: 800 mm / 31<sup>1/2</sup>" BASE WIDTH: 240 mm / 9<sup>1/2</sup>" SHADE WIDTH: 305 mm / 12"

UKCA / CE / UL COMPLIANT

#### WARRANTY

10 years\*

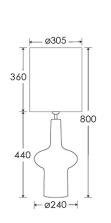
#### FINISHING NOTE

All our glasswork is hand blown and will vary from piece to piece - variations in form and proportion. Colour formation, pattern and finishing details are unique to each lamp and it is part of the charm that no two products are exactly the same.

#### CLEANING INSTRUCTIONS

The finishes on this luminaire only require regular cleaning with a soft dry duster. Abrasive or chemical cleaners may harm the finish and should not be used. Shade to be dusted with a clean dry cloth.

\*Please refer to our Terms & Conditions for further information.



Dimensions in mm and approximate

# **Product Specification Sheet**

TABLE LAMP | VERDI COPPER



## PRODUCT INFORMATION

Base Code: TL-VERD-CHRO-COPP Material: Glass Finish shown: Copper Metalwork: Polished Chrome Lampshade: 12" Drum / SH-12-TLDR-VER Flex: UK & EU 1.5 metres of Black twisted flex / US Black braided flex

## **TECHNICAL INFORMATION**

Weight: 3.6kg / 8lbs Plug: Black 13amp UK plug / Black Schuko EU plug / Black US polarised plug Switching: Black inline switch Lamping: 1x E27 lampholder / 1x E26 US lampholder 60W max. LED lamps recommended. Lamps not included

BASE HEIGHT: 440 mm / 17<sup>1/2</sup>" TOTAL HEIGHT: 800 mm / 31<sup>1/2</sup>" BASE WIDTH: 240 mm / 9<sup>1/2</sup>" SHADE WIDTH: 305 mm / 12"

UKCA / CE / UL COMPLIANT

#### WARRANTY

10 years\*

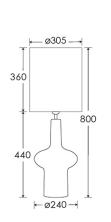
#### FINISHING NOTE

All our glasswork is hand blown and will vary from piece to piece - variations in form and proportion. Colour formation, pattern and finishing details are unique to each lamp and it is part of the charm that no two products are exactly the same.

#### CLEANING INSTRUCTIONS

The finishes on this luminaire only require regular cleaning with a soft dry duster. Abrasive or chemical cleaners may harm the finish and should not be used. Shade to be dusted with a clean dry cloth.

\*Please refer to our Terms & Conditions for further information.



Dimensions in mm and approximate

# **Product Specification Sheet**

TABLE LAMP | VERDI GOLD



## PRODUCT INFORMATION

Base Code: TL-VERD-CHRO-GOLD Material: Glass Finish shown: Gold Metalwork: Polished Chrome Lampshade: 12" Drum / SH-12-TLDR-VER Flex: UK & EU 1.5 metres of Antique Gold twisted flex / US Black braided flex

### **TECHNICAL INFORMATION**

Weight: 3.6kg / 8lbs Plug: Black 13amp UK plug / Black Schuko EU plug / Black US polarised plug Switching: Black inline switch Lamping: 1x E27 lampholder / 1x E26 US lampholder 60W max. LED lamps recommended. Lamps not included

BASE HEIGHT: 440 mm / 17<sup>1/2</sup>" TOTAL HEIGHT: 800 mm / 31<sup>1/2</sup>" BASE WIDTH: 240 mm / 9<sup>1/2</sup>" SHADE WIDTH: 305 mm / 12"

UKCA / CE / UL COMPLIANT

#### WARRANTY

10 years\*


#### FINISHING NOTE

All our glasswork is hand blown and will vary from piece to piece - variations in form and proportion. Colour formation, pattern and finishing details are unique to each lamp and it is part of the charm that no two products are exactly the same.

#### CLEANING INSTRUCTIONS

The finishes on this luminaire only require regular cleaning with a soft dry duster. Abrasive or chemical cleaners may harm the finish and should not be used. Shade to be dusted with a clean dry cloth.

\*Please refer to our Terms & Conditions for further information.



Dimensions in mm and approximate

# **Product Specification Sheet**

TABLE LAMP | VERDI INDIGO BLUE



### PRODUCT INFORMATION

Base Code: TL-VERD-CHRO-INDG Material: Glass Finish shown: Indigo Blue Metalwork: Polished Chrome Lampshade: 12" Drum / SH-12-TLDR-VER Flex: UK & EU 1.5 metres of Antique Gold twisted flex / US Black braided flex

### **TECHNICAL INFORMATION**

Weight: 3.6kg / 8lbs Plug: Black 13amp UK plug / Black Schuko EU plug / Black US polarised plug Switching: Black inline switch Lamping: 1x E27 lampholder / 1x E26 US lampholder 60W max. LED lamps recommended. Lamps not included

BASE HEIGHT: 440 mm / 17<sup>1/2</sup>" TOTAL HEIGHT: 800 mm / 31<sup>1/2</sup>" BASE WIDTH: 240 mm / 9<sup>1/2</sup>" SHADE WIDTH: 305 mm / 12"

UKCA / CE / UL COMPLIANT

#### WARRANTY

10 years\*


#### FINISHING NOTE

All our glasswork is hand blown and will vary from piece to piece - variations in form and proportion. Colour formation, pattern and finishing details are unique to each lamp and it is part of the charm that no two products are exactly the same.

#### CLEANING INSTRUCTIONS

The finishes on this luminaire only require regular cleaning with a soft dry duster. Abrasive or chemical cleaners may harm the finish and should not be used. Shade to be dusted with a clean dry cloth.

\*Please refer to our Terms & Conditions for further information.



Dimensions in mm and approximate

# **Product Specification Sheet**

TABLE LAMP | VERDI OCEAN



## PRODUCT INFORMATION

Base Code: TL-VERD-CHRO-OCEN Material: Glass Finish shown: Ocean Metalwork: Polished Chrome Lampshade: 12" Drum / SH-12-TLDR-VER Flex: UK & EU 1.5 metres of Chocolate twisted flex / US Black braided flex

## **TECHNICAL INFORMATION**

Weight: 3.6kg / 8lbs Plug: Black 13amp UK plug / Black Schuko EU plug / Black US polarised plug Switching: Black inline switch Lamping: 1x E27 lampholder / 1x E26 US lampholder 60W max. LED lamps recommended. Lamps not included

BASE HEIGHT: 440 mm / 17<sup>1/2</sup>" TOTAL HEIGHT: 800 mm / 31<sup>1/2</sup>" BASE WIDTH: 240 mm / 9<sup>1/2</sup>" SHADE WIDTH: 305 mm / 12"

UKCA / CE / UL COMPLIANT

#### WARRANTY

10 years\*

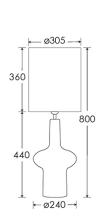
#### FINISHING NOTE

All our glasswork is hand blown and will vary from piece to piece - variations in form and proportion. Colour formation, pattern and finishing details are unique to each lamp and it is part of the charm that no two products are exactly the same.

#### CLEANING INSTRUCTIONS

The finishes on this luminaire only require regular cleaning with a soft dry duster. Abrasive or chemical cleaners may harm the finish and should not be used. Shade to be dusted with a clean dry cloth.

\*Please refer to our Terms & Conditions for further information.



Dimensions in mm and approximate